Biomaterials Translational

生物材料转化电子杂志 (英文) Volume 3 Issue 2 June 2022



3D-Printed Implants Reconstruction of large bone defects a fter bone tumour resection

Additive Manufacturing of PEEK Scaffolds Biomechanical consideration in AM translation

Decellularized ECM Bio-Inks Unique properties for cartilage tissue engineering

> ISSN 2096-112X CN 11-9367/R



Responsible Institution

National Health Commission of the People's Republic of China

Sponsor

Chinese Medical Association 42 Dongsi Xidajie, Beijing 100710, China

Publishing

Chinese Medical Multimedia Press Co. , Ltd. 62 Dongheyan Street, Beijing 100052, China Tel: 0086-10-51322622

Executed by

Union Hospital Affiliated to Tongji Medical College of Huazhong University of Science and Technology 1277 Jiefang Avenue, Wuhan, Hubei Province, China

Copyright © 2022 by

Chinese Medical Association No content published by the journals of Chinese Medical Association may be reproduced or abridged without authorization. Please do not use or copy the layout and design of the journals without permission.

Editing

Editorial Office of Biomaterials Translational

Editors-in-Chief

Zengwu Shao Huazhong University of Science and Technology, China Xu Cao Johns Hopkins University, USA Qian Wang University of South Carolina, USA

Websites http://www.biomat-trans.com/

Online Submission

https://www.editorialmanager.com/ biomater_transl/

Contact

1277 Jiefang Avenue, Wuhan, Hubei Province, China Email: editors@biomat-trans.com Tel: 0086-13437105155

Periodical Registration ISSN 2096-112X

CN 11-9367/R

Biomaterials Translational is an electronic journal, which will be printed on demand of readers.



Advances in 3D printing have opened new possibilities to fabricate biomedical devices or constructs with synergistic biological and mechanical properties that can mimic the natural tissue structures and physiological environment, as highlighted by Seyed Ataollah Naghavi et al. in their Research Article on page 142.

Cover image: by Florence R. Wang

Biomaterials Translational is an international journal publishing research at the interface of translational medicine, biomaterials science and engineering. The journal publishes original, high-quality, peer-reviewed papers including original research articles, reviews, viewpoints and comments. Translational medicine is an interdisciplinary field that applies emerging new technologies and sciences to the prevention, diagnosis and treatment of human disease, with a particular focus on animal disease models in the application of biomaterials for treatments. Thus, the journal highlights breakthrough discoveries in basic science and clinical application of biomaterials, as well as other significant findings related to the translation of biomaterials.

The scope of the journal covers a wide range of physical, biological and chemical sciences that underpin the design of biomaterials and the clinical disciplines in which they are used.

Original articles will be considered for publication within, but not limited to, the following domains:

- Investigation of human biology and pathogenesis of diseases with potential applications of biomaterials in treatment
- Synthesis, characterization and biomedical potential of metallic, ceramic, polymeric, composite and hybrid biomaterials
- Physical, chemical, biological, pharmaceutical and toxicological features of biomaterials
- Drug and gene delivery system design, with a focus on its application to disease conditions
- Short-term and long-term biocompatibility of biomaterials
- *In vivo* disease models and the biology of the host response in application of novel biomaterials
- Biomaterials design for modern diagnosis and therapeutic clinical practice (bioimaging, biosensing, biotherapy)
- Stem cell-biomaterial-based tissue engineering

THE FIRST EDITORIAL BOARD

Honorary Editors-in-Chief*

Xiaobing Fu, Chinese PLA General Hospital, China James T. Triffitt, University of Oxford, UK Yingjun Wang, South China University of Technology, China Yingze Zhang, Hebei Medical University, China

Editors-in-Chief

Zengwu Shao, Huazhong University of Science and Technology, China Xu Cao, Johns Hopkins University, USA Qian Wang, University of South Carolina, USA

Associate Editors

Zhidao Xia, Swansea University, UK Bin Li, Soochow University, China Managing Editors Ronghua Yao, Weihua Xu

Editorial Board Members*

Dafna Benayahu

Tel Aviv University, Israel **Liming Bian** The Chinese University of Hong Kong, China **Xiaofeng Chen** South China University of Technology, China Di Chen Shenzhen Institutes of Advanced Technology, Chinese Academy of Sciences, China **Jianjun** Cheng University of Illinois at Urbana Champaign, USA Mu Cui Xi'an Medical University, China Jan Czernuszka University of Oxford, UK **Xuliang Deng** Peking University, China **Zhenfeng Duan** University of California, USA **Qingling Feng** Tsinghua University, China **Xiaodong Guo** Huazhong University of Science and Technology, China **Tongchuan He** University of Chicago, USA Francis J Hornicek University of California, USA **Xinming Li** Soochow University, China

Gang Li The Chinese

The Chinese University of Hong Kong, China Jun Li National University of Singapore, Singapore Chaozong Liu University College London, UK Chuanju Liu New York University, USA Xia Lou Curtin University, Australia Peter X Ma University of Michigan, USA Zhengwei Mao Zhejiang University, China Haiquan Mao Johns Hopkins University, USA Shengli Mi Tsinghua University, China **Christopher Mow** Stanford University, USA **Joaquim Miguel Antunes** Correia de Oliveira University of Minho, Portugal Ming Pei West Virginia University, USA Ling Qin The Chinese University of Hong Kong, China

Ling Qin University of Pennsylvania, USA **Daping Quan** Sun Yat-sen University, China Will Shu University of Strathclyde, UK Wei Sun Tsinghua University, China **Guoming Sun** Hebei University, China Wei Tong Huazhong University of Science and Technology, China **Krasimir Vasilev** University of South Australia, Australia Ying Wan Huazhong University of Science and Technology, China Lin Wang Huazhong University of Science and Technology, China Yunbing Wang Sichuan University, China **Bing Wang** University of Pittsburgh, USA Haili Wang Heidelberg University, Germany Yin Xiao Queensland University of

Technology, Australia

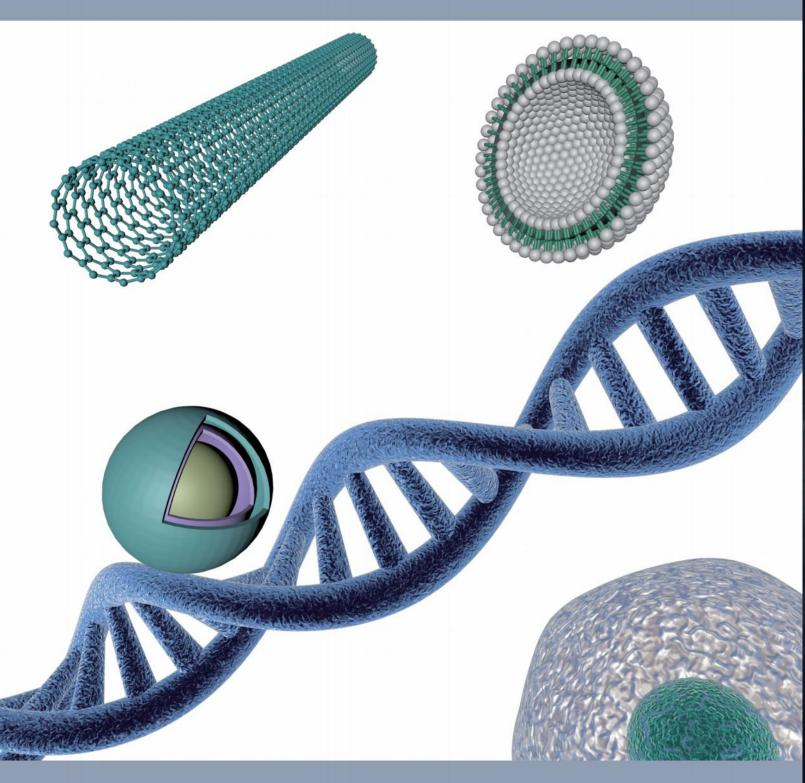
Jiake Xu University of Western Australia, Australia

Weihua Xu Huazhong University of Science and Technology, China **Charlie Yang** University of Colorado, USA **Kelvin Yeung** The University of Hong Kong, China Keqin Zhang Soochow University, China **Shengmin Zhang** Huazhong University of Science and Technology, China **Zhiyong Zhang** Guangzhou Medical University, China Yejia Zhang University of Pennsylvannia, USA Yuanyuan Zhang Wake Forest University, USA Xiaojing Zheng University of Pittsburgh, USA **Zhixue** Zhu Zimmer Biomet Inc., USA

(*Arranged vertically in alphabetical order by their last name)

Biomaterials Translational

The new vehicle of translational medicine: www.biomat-trans.com



submit your best research at
www.editorialmanager.com/biomater_transl/



Biomaterials Translational

CONTENTS Quarterly Established in December 2020. Volume 3, Issue 2 June 28, 2022


Editorial

99 Additive manufacturing innovation for musculoskeletal tissue repair and regeneration: from bench to bedside Chaozong Liu, Zhidao Xia

VIEWPOINT

102 Translation through collaboration: practice applied in BAMOS project in *in vivo* testing of innovative osteochondral scaffolds

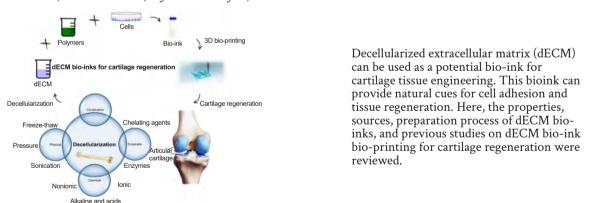
Ricardo Donate, Maryam Tamaddon, Viviana Ribeiro, Mario Monzón, J. Miguel Oliveira, Chaozong Liu



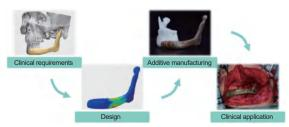
Reviews

105 Three-dimensional bio-printing of decellularized extracellular matrix-based bio-inks for cartilage regeneration: a systematic review

Melika Sahranavard, Soulmaz Sarkari, SeyedehMina Safavi, Farnaz Ghorbani



116 Additive manufactured polyether-ether-ketone implants for orthopaedic applications: a narrative review Changning Sun, Jianfeng Kang, Chuncheng Yang, Jibao Zheng, Yanwen Su, Enchun Dong, Yingjie Liu, Siqi Yao, Changquan Shi, Huanhao Pang, Jiankang He, Ling Wang, Chaozong Liu, Jianhua Peng, Liang Liu, Yong Jiang, Dichen Li

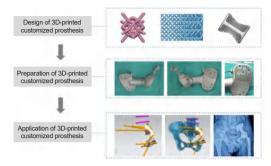


Polyether-ether-ketone (PEEK) is a candidate material for the manufacture of next-generation orthopaedic implants. Customised PEEK implants have been used in clinical applications with the development of additive manufacturing. The design, manufacturing, evaluation and typical applications of PEEK customised implants are comprehensively reviewed.

Research Articles

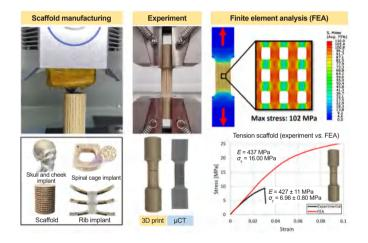
134 Three-dimensional-printed titanium prostheses with bone trabeculae enable mechanical-biological reconstruction after resection of bone tumours

Feifei Pu, Wei Wu, Doudou Jing, Yihan Yu, Yizhong Peng, Jianxiang Liu, Qiang Wu, Baichuan Wang, Zhicai Zhang, Zengwu Shao



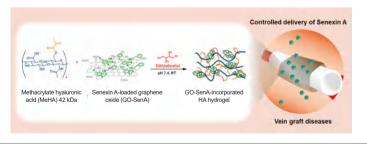
Three-dimensional (3D)-printed prostheses with an individualised design can achieve satisfactory shortterm clinical efficacy in the reconstruction of large bone defects after bone tumour resection. Using this method it is possible to print complex structures that are difficult to fabricate using traditional processes, and overcome the problems of stress shielding and low biological activity of conventional prostheses.

142 On the mechanical aspect of additive manufactured polyether-ether-ketone scaffold for repair of large bone defects Seyed Ataollah Naghavi, Changning Sun, Mahbubeh Hejazi, Maryam Tamaddon, Jibao Zheng, Leilei Wang, Chenrui Zhang, Swastina Nath Varma, Dichen Li, Mehran Moazen, Ling Wang, Chaozong Liu



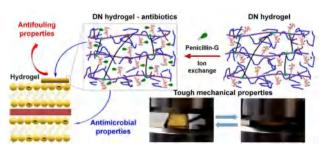
Polyether-ether-ketone is an excellent biomaterial that has potential in orthopaedic applications. Additive Manufacturing has been widely used in fabrication of customertailored implants such as skull, spinal cage, rib cage, and scaffold for large bone defect reconstructions. The achieved mechanical performance of the implants is a key factor for translation of additive manufacturing. In this study, the compression, tension, three-point bending and torsion specimens were designed and additive manufacturing manufactured. The mechanical properties were tested and compared with the computational results.

152 Graphene-incorporated hyaluronic acid-based hydrogel as a controlled Senexin A delivery system Panita Maturavongsadit, Weiwei Wu, Jing yu Fan, Igor B. Roninson, Taixing Cui, Qian Wang



This study demonstrates a novel biodegradable graphene-incorporated hyaluronic acid-based hydrogel that can effectively accommodate and deliver the cyclin-dependent kinase 8/19 inhibitor Senexin A to the adventitia of vessel grafts without any observed toxicity *in vitro*. The versatility of this hydrogel system supports its potential translation as a perivascular drug delivery system for treating occlusive vascular diseases.

162 Antifouling and antimicrobial cobaltoceniumcontaining metallopolymer double-network hydrogels Hui Li, Peng Yang, JiHyeon Hwang, Parasmani Pageni, Alan W. Decho, Chuanbing Tang



Metallopolymer double-network (DN) hydrogels, composed of a first network of cationic cobaltocenium polyelectrolytes and a second network of polyacrylamide, are fabricated via two-step free radical polymerization. After installation with antibiotics, the hydrogel conjugates show remarkable mechanical ability, antifouling and antimicrobial properties.